# **ZCT, Zero-Phase Current Transformers**



### **Overview**

The ZCT series are compact, molded-type, zerophase current transformers. They are ideal for improving the sensitivity, compactness, and weight of electric shock prevention.

# **Applications**

Typical applications include electric shock prevention from earth leakage breakers, short-circuit relays, and ground fault circuit interrupters.

### **Benefits**

- High sensitivity
- · Compact and lightweight
- · Laminated iron core
- · RoHS compliant

# **Ordering Information**

MR	/C	-01
Series	Height	Shape Classification
MR	Blank = Standard /C = Compact	-1 -2 -3 -4 -1-P5 -01



MR Type

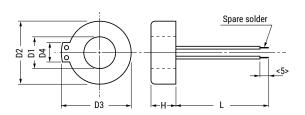


MR/C Type

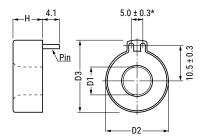


## **Dimensions in mm**

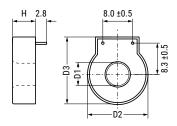
### MR-1, 2, 3, 4



#### MR-1-P5



#### MR/C-01



Part Number	D1 (Minimum)	D2 (Maximum)	D3 (Maximum)	D4	H (Maximum)	L (±3.0)
MR-1	7.2	19.3	22.4	(5.0)	8.3	45.0
MR-2	8.9	21.8	24.7	(5.0)	8.3	80.0
MR-3	11.0	28.0	30.5	(6.0)	10.5	67.0
MR-4	16.5	32.0	34.5	(7.0)	10.8	67.0
MR-1-P5	7.4	19.3	21.8	(8.0)	8.5	_
MR/C-01	6.0	17.5	19.0	-	6.7	-

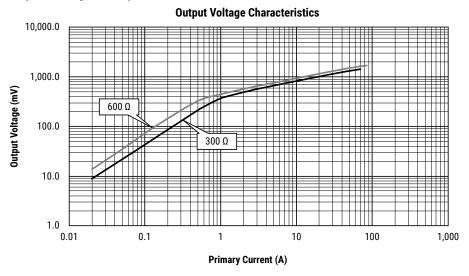
Pin:  $\varphi$ 0.8 mm pin connectors.

<sup>\*</sup> Pin root diameter.



# **AC Output Characteristics**

Output Voltage Example MR-1



# **Environmental Compliance**

All ZCT sensors are RoHS compliant.



# **Specifications**

ltem	<b>Performance Characteristics</b>	
Rated Current	15 – 125 A	
Output Voltage	8.0 - 12.5 V Minimum	
DC Resistance	25 – 30 Ω	
Operating Temperature Range	-20°C to +80°C	
Temperature Characteristics	±10%	
Storage Temperature Range	-5°C to +40°C	



# **Table 1 – Ratings & Part Number Reference**

Dont	Electrical		Measurement Conditions from Output Voltage			Waight		
Part Number	Rated Current (A)	Output Voltage (mV) Minimum	Overinput Characteristics (After DC5A Input) Maximum	DC Resistance (Ω)	Frequency (Hz)	Load Resistance (Ω)	Detection Current (mA)	Weight (g)
MR-1	30	8.0	±10%	(30)	60	300	22.5	4.1
MR-2	30	8.0	±10%	(30)	60	300	22.5	5.9
MR-3	60	8.0	±10%	(30)	60	300	22.5	11.9
MR-4	125	8.0	±10%	(30)	60	300	22.5	16.5
MR-1-P5	30	8.0	±10%	(25)	60	300	22.5	4.3
MR/C-01	15	12.5	±10%	(30)	60	1,000	15.0	2.3

# **Soldering Process**

### MR-1, MR-2, MR-3, & MR-4

luan Caldanina	Temperature of tip	350°C or lower	
non soldering	Worktime	within 3 seconds	

### MR/C-01

Flow Soldering	Preheating temperature	90 - 150°C	
	Preheating time	within 90 seconds	
	Heating temperature	260°C	
	Heating time	within 5 seconds	
Iron Soldering	Temperature of tip	350°C or lower	
	Worktime	within 3 seconds	

# **Packaging**

Part Number	Packaging Type	Pieces Per Box
MR-1		560
MR-2		480
MR-3	Tray	300
MR-4		300
MR-1-P5		1,050
MR/C-01		1,200



## **Handling Precautions**

#### **Precautions for Product Storage**

Current sensors should be stored in normal working environments. While the sensors are quite robust in other environments, exposure to high temperatures, high humidity, corrosive atmospheres, and long-term storage degrade solderability.

KEMET recommends that maximum storage temperature not exceed 40°C and maximum storage humidity not exceed 70% relative humidity. Atmospheres should be free of chlorine and sulfur-bearing compounds. Temperature fluctuations should be minimized to avoid condensation on the parts. Avoid storage near strong magnetic fields, as they can magnetize the product and cause its characteristics to change.

For optimized solderability, the stock of current sensors should be used within 12 months of receipt.

#### **Before Using Zero-Phase Current Transformers**

- Do NOT drop or apply any other mechanical stress, as such stresses may change performance characteristics.
- Do NOT use current transformers opened between secondary output terminals. Heat build-up in the magnetic core may occur, resulting in damage to the parts by coil melting.
- If the ZCT series is used as a current transformer, contact KEMET for more information.

### **Export Control**

#### For customers in Japan

For products that are controlled items subject to the "Foreign Exchange and Foreign Trade Law" of Japan, the export license specified by the law is required for export.

#### For customers outside Japan

Sensors should not be used or sold for use in the development, production, stockpiling or utilization of any conventional weapons or mass-destructive weapons (nuclear weapons, chemical or biological weapons, or missiles), or any other weapons.



## **KEMET Electronics Corporation Sales Offices**

For a complete list of our global sales offices, please visit www.kemet.com/sales.

#### **Disclaimer**

All product specifications, statements, information and data (collectively, the "Information") in this datasheet are subject to change. The customer is responsible for checking and verifying the extent to which the Information contained in this publication is applicable to an order at the time the order is placed. All Information given herein is believed to be accurate and reliable, but it is presented without guarantee, warranty, or responsibility of any kind, expressed or implied.

Statements of suitability for certain applications are based on KEMET Electronics Corporation's ("KEMET") knowledge of typical operating conditions for such applications, but are not intended to constitute – and KEMET specifically disclaims – any warranty concerning suitability for a specific customer application or use. The Information is intended for use only by customers who have the requisite experience and capability to determine the correct products for their application. Any technical advice inferred from this Information or otherwise provided by KEMET with reference to the use of KEMET's products is given gratis, and KEMET assumes no obligation or liability for the advice given or results obtained.

Although KEMET designs and manufactures its products to the most stringent quality and safety standards, given the current state of the art, isolated component failures may still occur. Accordingly, customer applications which require a high degree of reliability or safety should employ suitable designs or other safeguards (such as installation of protective circuitry or redundancies) in order to ensure that the failure of an electrical component does not result in a risk of personal injury or property damage.

Although all product-related warnings, cautions and notes must be observed, the customer should not assume that all safety measures are indicted or that other measures may not be required.